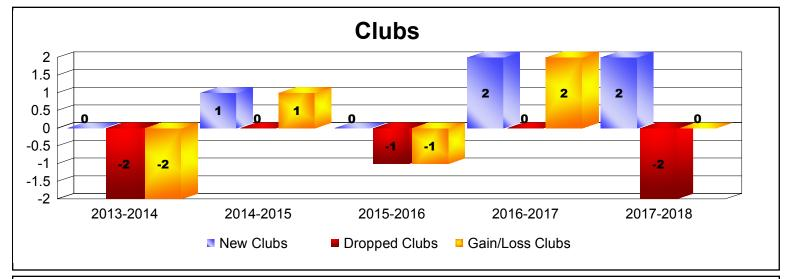
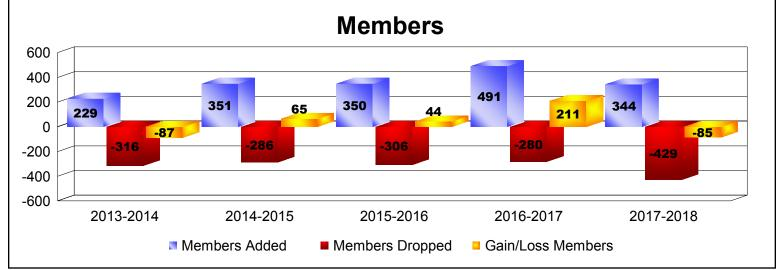
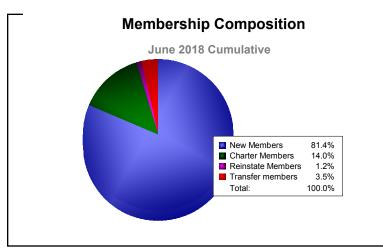
District 2 S5

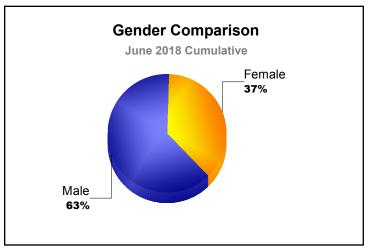
As of June 2018 Cumulative

Year	New Clubs	Dropped Clubs	Gain/ Loss Clubs	New Members	Charter Members	Reinstate Members	Transfer Members	Total Member Added	Total Members Dropped	Gain/ Loss Members
2013-2014	0	-2	-2	207	2	8	12	229	-316	-87
2014-2015	1	0	1	301	28	11	11	351	-286	65
2015-2016	0	-1	-1	315	12	8	15	350	-306	44
2016-2017	2	0	2	422	50	9	10	491	-280	211
2017-2018	2	-2	0	280	48	4	12	344	-429	-85
Average	1	-1	0	305	28	8	12	353	-323	30









MBR0065 Page 1 of 1 8/27/2018 9:20:51AM